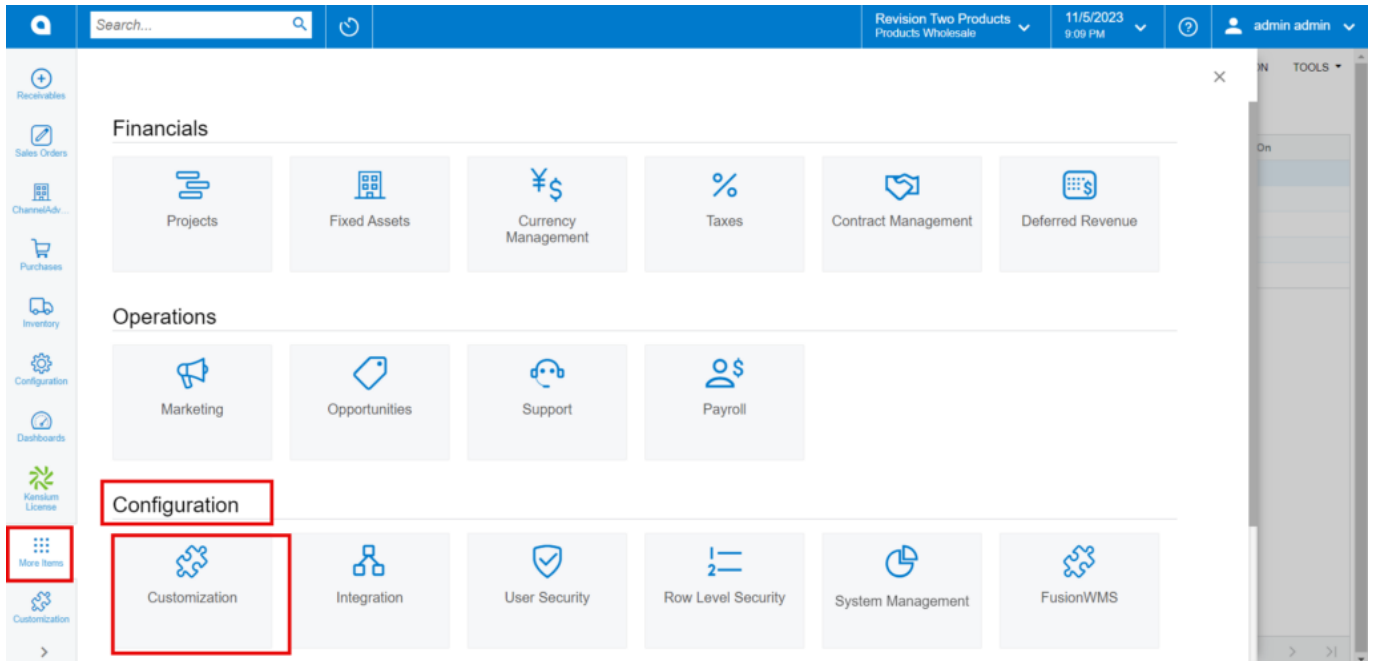


# Publishing Rithum Connector Package



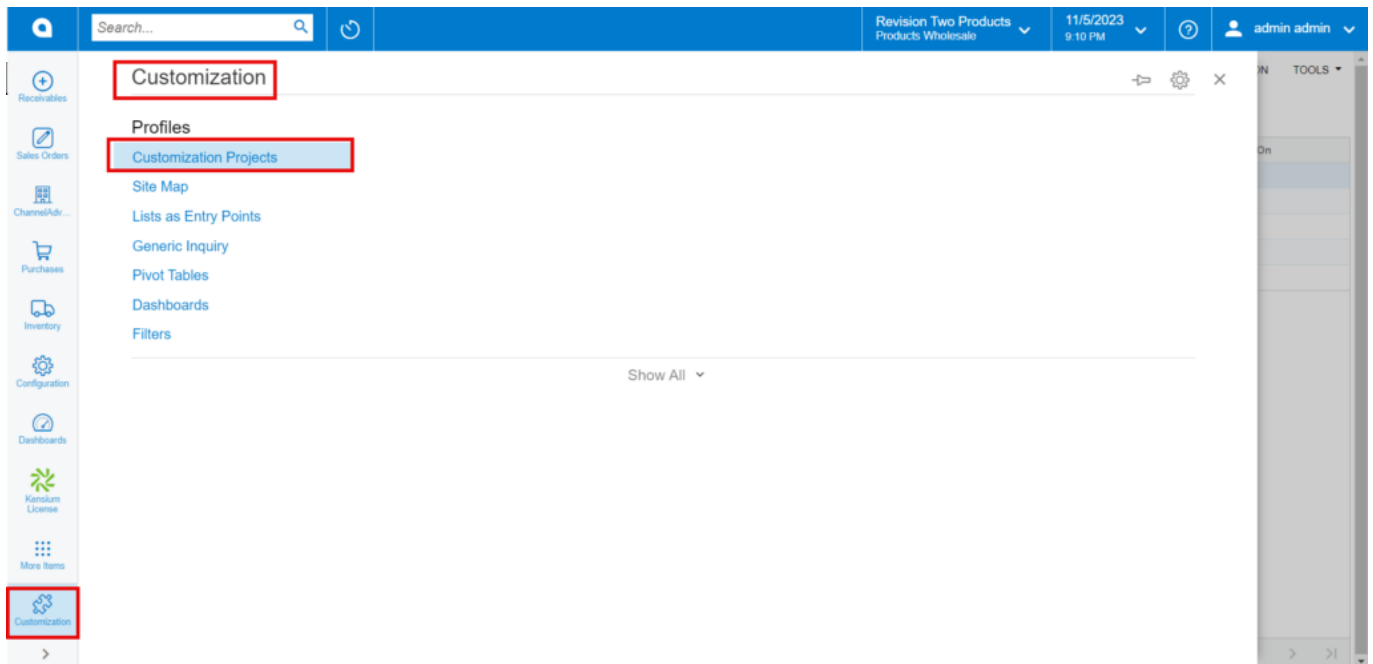
- Download the latest version of the **[Rithum Connector]** product package.
- You must navigate to the left side panel in Acumatica and click on **[More Items]**.
- Click on **[Customization]**.



Customization under Configuration

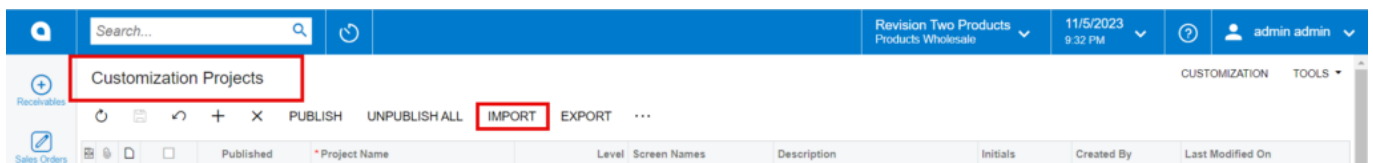
**[OR]**

- Type the keyword as **[Customization]** in the Global search bar.



## Customization Projects

- Click on **[Customization Projects]**.
- Click on the [Import] button.



## Import screen

- Upon Clicking **[Import]** a pop-up will appear on the screen to upload the file.
- Select the **[RithumConnector.zip]** file from your local desktop.
- Click on **[Upload]**.

Search... [icon] [icon] Revision Two Products Products Wholesale 12/7/2023 12:27 AM [icon] admin admin

Customization Projects CUSTOMIZATION TOOLS

PUBLISH IMPORT EXPORT ...

Project name Level Screen Names Description Initials Created By Last Modified On

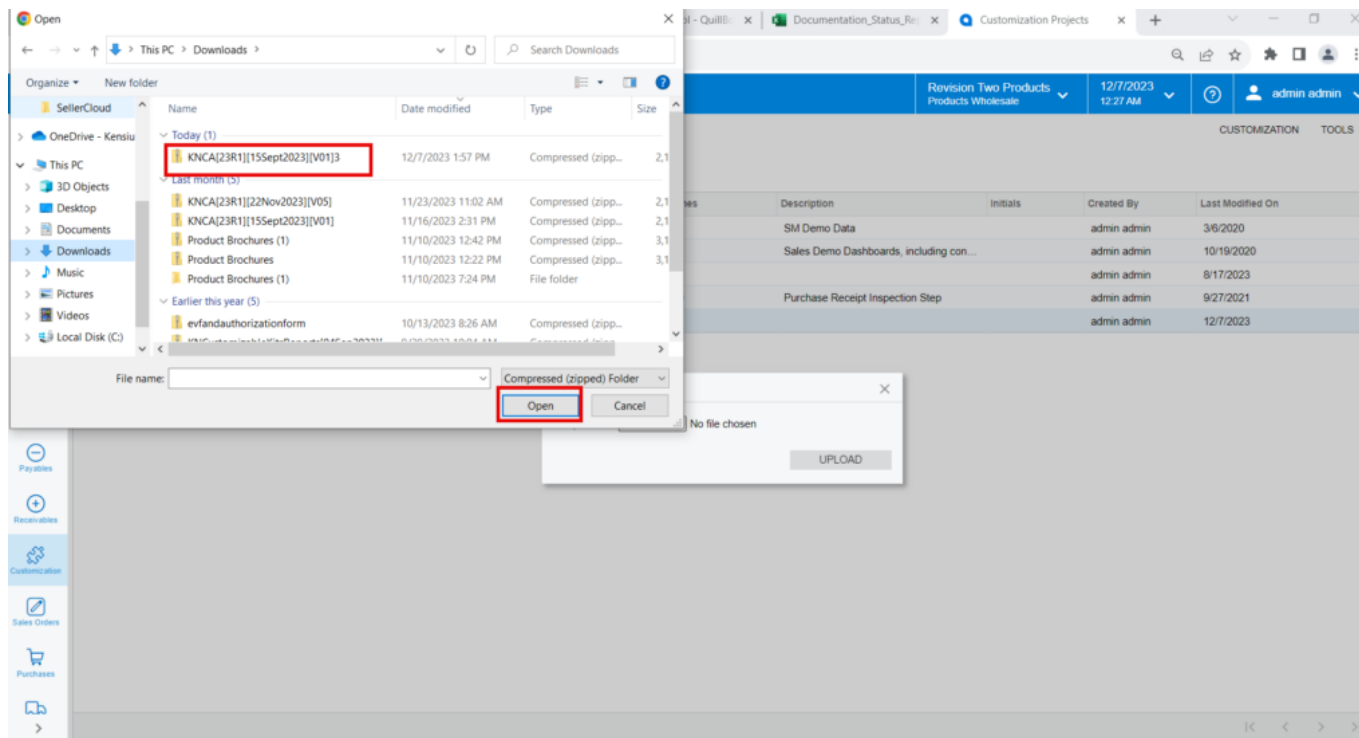
<input type="checkbox"/>	<input type="checkbox"/>	<input type="checkbox"/>	<input type="checkbox"/>	FSUpdateDates2020R1		SM Demo Data		admin admin	3/6/2020
<input type="checkbox"/>	<input type="checkbox"/>	<input type="checkbox"/>	<input type="checkbox"/>	SalesDemoDashboards2020R2		Sales Demo Dashboards, including con...		admin admin	10/19/2020
<input type="checkbox"/>	<input type="checkbox"/>	<input type="checkbox"/>	<input type="checkbox"/>	TruncateTable				admin admin	8/17/2023
<input type="checkbox"/>	<input type="checkbox"/>	<input type="checkbox"/>	<input type="checkbox"/>	VisualWorkflow	PO302000	Purchase Receipt Inspection Step		admin admin	9/27/2021
<input type="checkbox"/>	<input type="checkbox"/>	<input type="checkbox"/>	<input type="checkbox"/>	KNCentralizedLicense(23R1)18OCT20...	1			admin admin	12/7/2023

Open Package

File path: Choose File No file chosen

UPLOAD

Upload Screen



File in Local drive

- The file name will appear in the **[Project Name]** column.

Q

Search...

Q

🔄

Revision Two Products  
Products Wholesale

12/7/2023  
12:28 AM

🔍

admin admin

☆  
Favorites

📄  
Data Views

🕒  
Time and Expenses

💰  
Finance

📈  
Banking

🏢  
Projects

🕒  
Payables

🕒  
Receivables

⚙️  
Customization

📄  
Sales Orders

🛒  
Purchases

📄  
>

Customization Projects

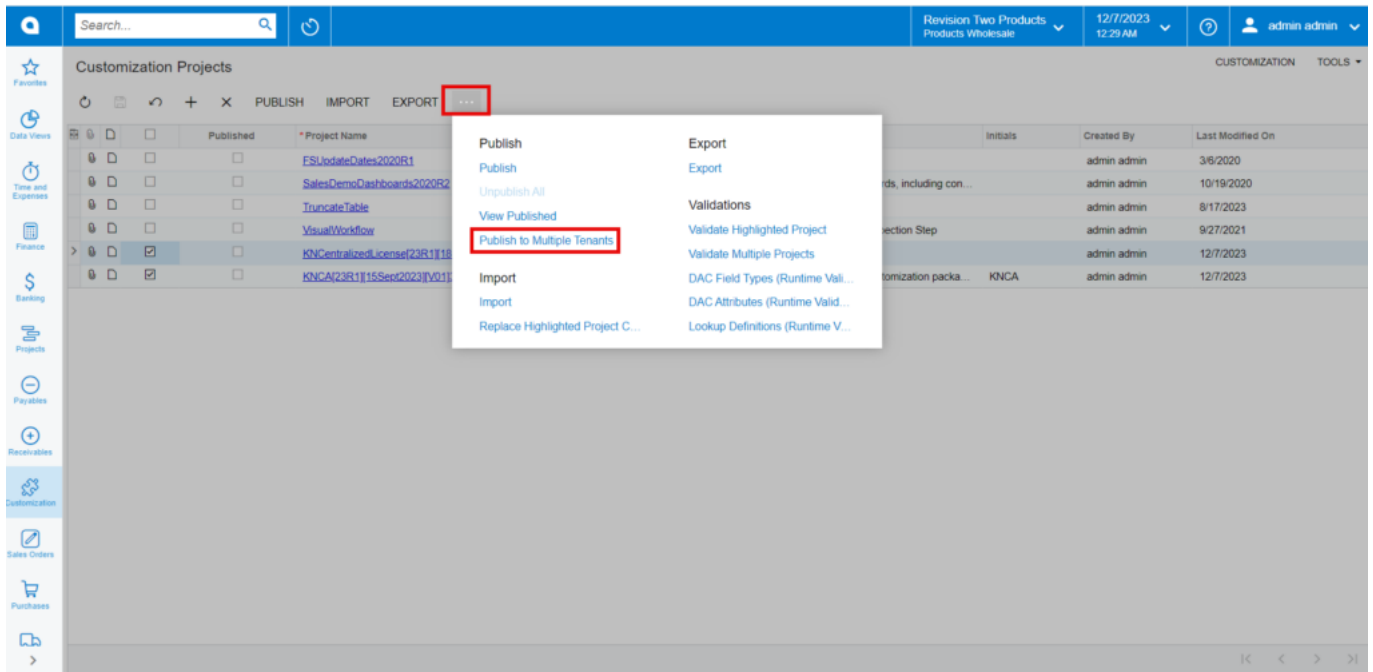
CUSTOMIZATION TOOLS

🔄 📄 ↶️ + ✕ PUBLISH IMPORT EXPORT ...

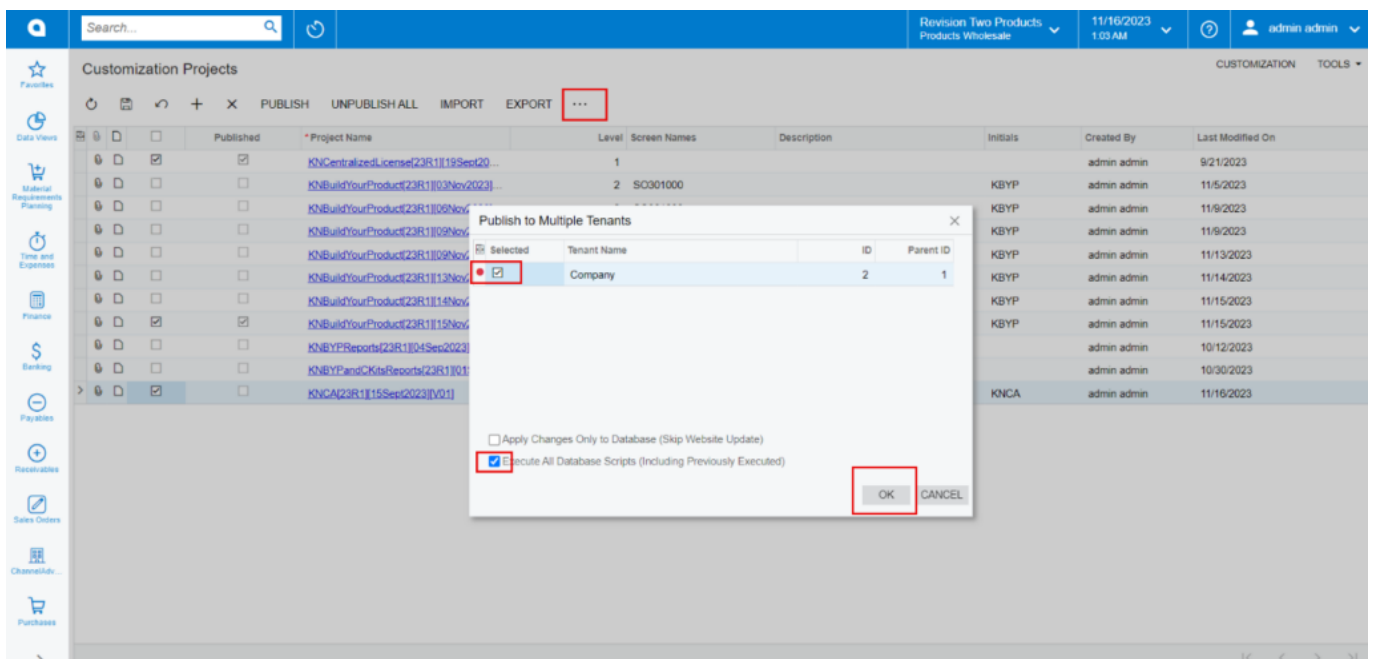
🔍	📄	🔍	Published	* Project Name	Level	Screen Names	Description	Initials	Created By	Last Modified On
🔍	📄	🔍	<input type="checkbox"/>	FSIUpdateCates2020R1			SM Demo Data		admin admin	3/6/2020
🔍	📄	🔍	<input type="checkbox"/>	SalesDemoDashboards2020R2			Sales Demo Dashboards, including con...		admin admin	10/19/2020
🔍	📄	🔍	<input type="checkbox"/>	TruncateTable					admin admin	8/17/2023
🔍	📄	🔍	<input type="checkbox"/>	VisualWorkflow		PO302000	Purchase Receipt Inspection Step		admin admin	9/27/2021
🔍	📄	🔍	<input checked="" type="checkbox"/>	KNCentralizedLicense(23R1)18OCT20...	1				admin admin	12/7/2023
🔍	📄	🔍	<input checked="" type="checkbox"/>	KNCA(23R1)15Sep2023(V01)3	99	IN202000,IN202500,IN203...	KChannelAdvisor Customization packa...	KNCA	admin admin	12/7/2023

### CA package

- Select the checkbox/row of the project (Rithum Connector).
- Click on **ellipse [...]** and then click on **[Publish to multiple tenants]**.

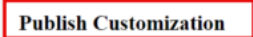


Click on the ellipse button..



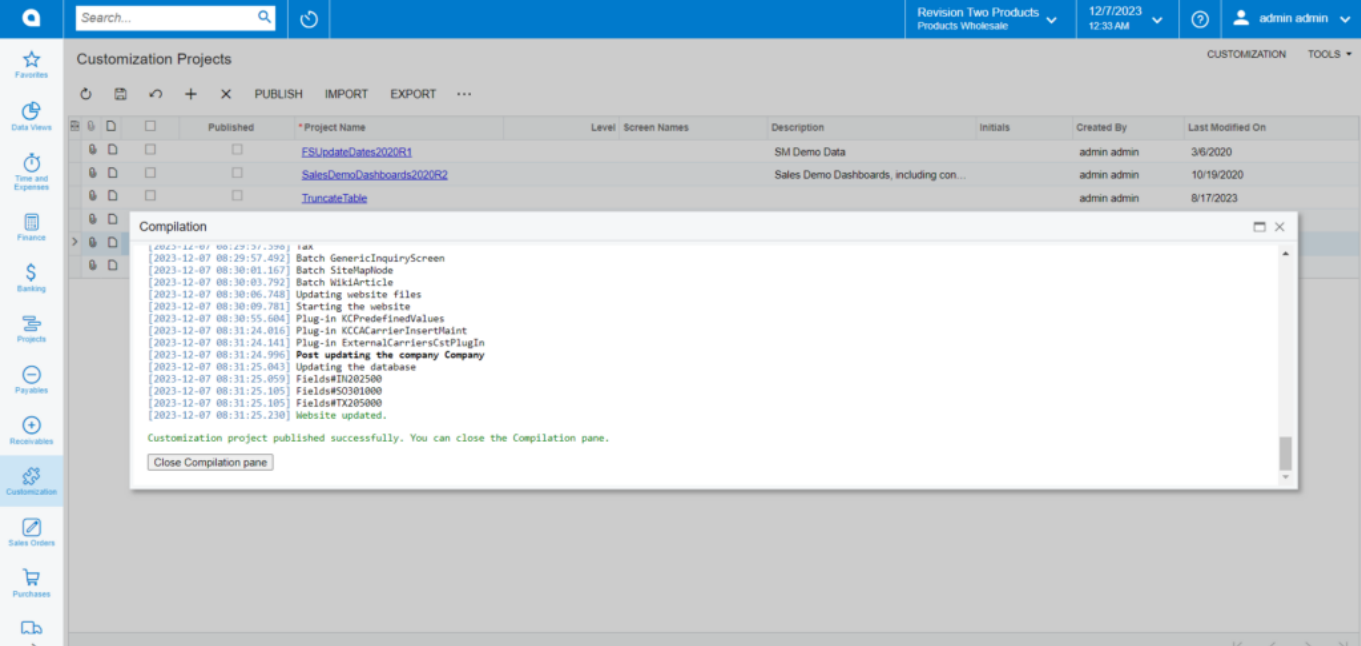
Published to Multiple tenants

- 



## Publish Customization

Click on **[Close Completion Plan]**.



The screenshot shows the Fusion Rithum Connector interface. At the top, there is a search bar and a navigation menu. The main area displays a table of Customization Projects. A 'Compilation' pane is open, showing a list of tasks and their completion status. The table below the pane lists the projects:

Published	*Project Name	Level	Screen Names	Description	Initials	Created By	Last Modified On
<input type="checkbox"/>	FSUpdateDates2020R1			SM Demo Data		admin admin	3/6/2020
<input type="checkbox"/>	SalesDemoDashboards2020R2			Sales Demo Dashboards, including con...		admin admin	10/19/2020
<input type="checkbox"/>	TruncateTable					admin admin	8/17/2023

The 'Compilation' pane shows the following tasks:

- [2023-12-07 08:29:57.200] MAX
- [2023-12-07 08:29:57.492] Batch GenericInquiryScreen
- [2023-12-07 08:30:01.167] Batch SiteMapNode
- [2023-12-07 08:30:03.792] Batch WikiArticle
- [2023-12-07 08:30:06.748] Updating website files
- [2023-12-07 08:30:09.781] Starting the website
- [2023-12-07 08:30:55.604] Plug-in KCPredeterminedValues
- [2023-12-07 08:31:24.016] Plug-in KCCACarrierInsertPrint
- [2023-12-07 08:31:24.141] Plug-in ExternalCarriersCstPlugIn
- [2023-12-07 08:31:24.996] Post updating the company Company
- [2023-12-07 08:31:25.043] Updating the database
- [2023-12-07 08:31:25.059] Fields#INQ202500
- [2023-12-07 08:31:25.105] Fields#S0301000
- [2023-12-07 08:31:25.105] Fields#TX205000
- [2023-12-07 08:31:25.230] Website updated.

Customization project published successfully. You can close the Compilation pane.

Close Compilation pane

### Close Compilation pane

- You can view the Published CA package in Customization Projects Column.
- You must Enable the check box.



Search...

Revision Two Products

Products Wholesale

12/7/2023

12:34 AM

admin admin

Customization Projects

CUSTOMIZATION TOOLS

### Published Package

- Click on **[Save]** to publish the **[Rithum Connector]** package to the Acumatica instance.