

Configuring **KNCentralizedLicenseConsole** for 23R1

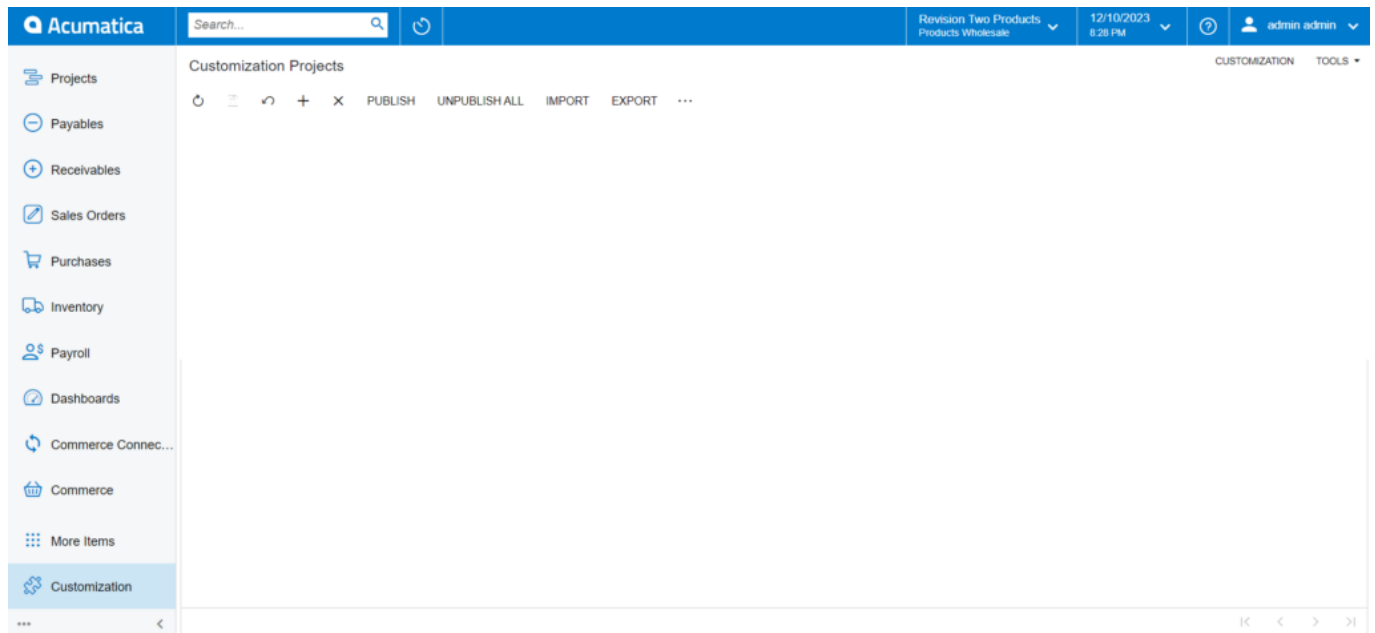
Centralized License Console, a potent solution for simplified license administration across our product line, is now **Available**. Whether you use one or more product packages, this integrated license module acts as a central hub for effectively managing licenses. A single download of this package will enable you to use the new module, which is available starting with version 23R1.

We are publishing the **[KNCentralizedLicenseConsole]** package in the instance.

- **New customers:** The New Refactored **[KNCentralizedLicenseConsole]** package will be published in the client instance.
- **Existing Customers:** Before Publishing the new License packages, All the existing product packages should be updated with new Packages which are compatible with the new licensing engine.
 - A Clean-up Script will be run to remove all existing License tables.
 - The new Refactored **[KNCentralizedLicenseConsole]** package will be published in the client instance.

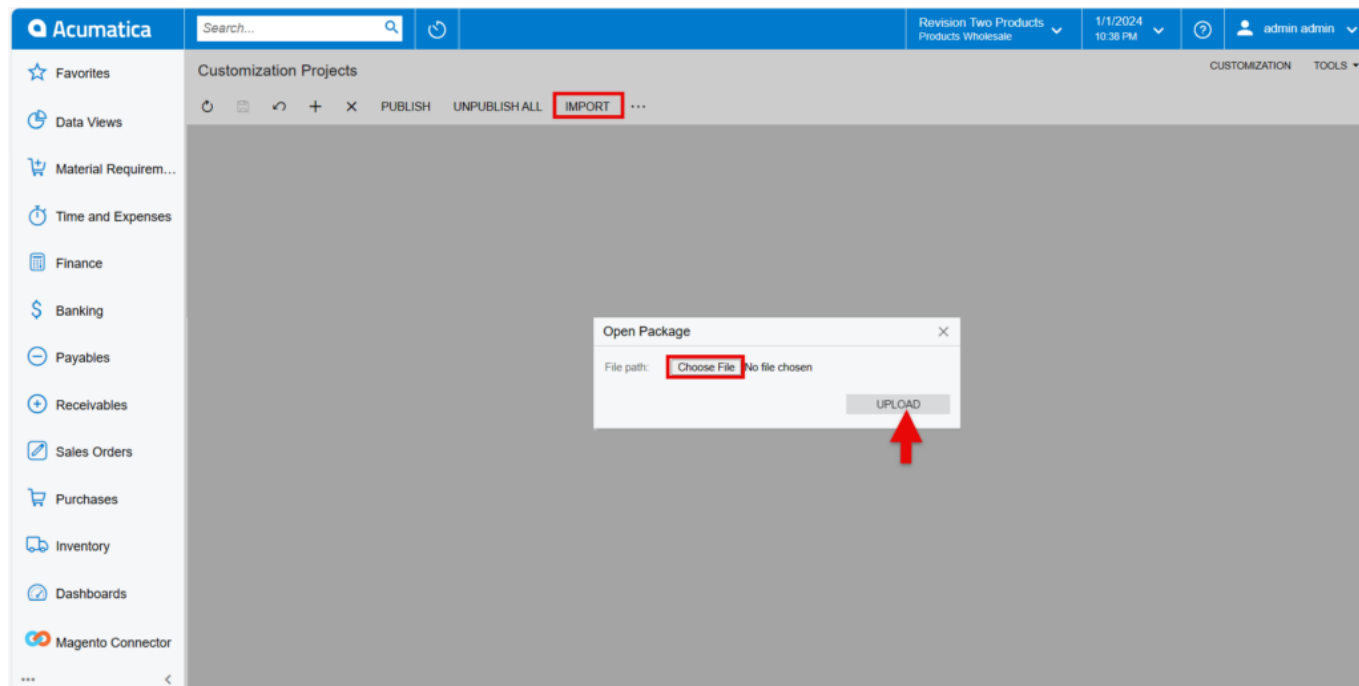
To configure the **[KNCentralizedLicenseConsole]**, you need to follow these steps.

1. Save the .zip file of the **[KNCentralizedLicenseConsole]** package to the local hard drive.
2. Click on the left panel in Acumatica and select **[More Items]**.
3. Click on **[Customization]**, and you will be redirected to the Customization Projects screen.



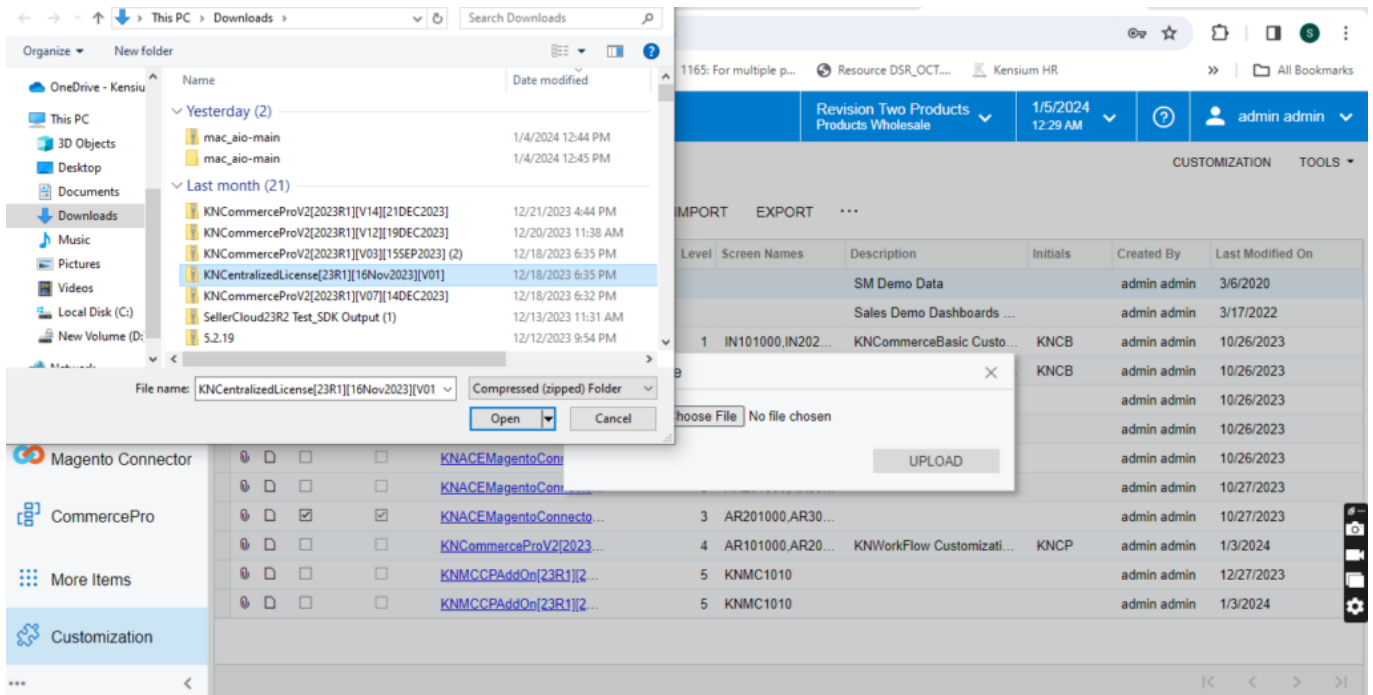
Customization Projects

- Click on **[Import]**, and a pop-up will appear on the screen.



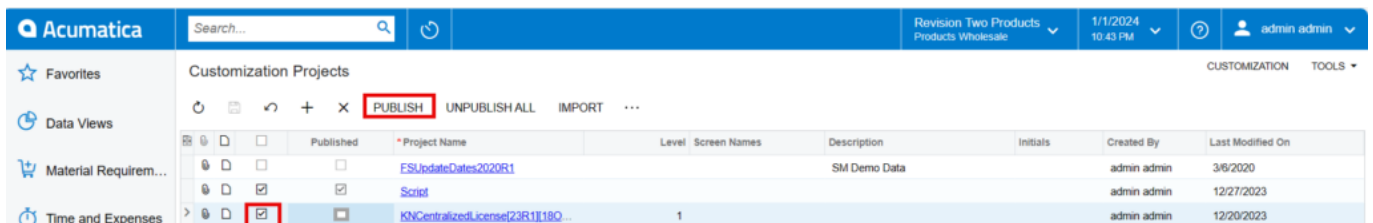
Customization Projects

- Select the [**KNCentralizedLicenseConsole**] zip file from the local system and click on [**Upload**].



Upload the Zip File

- The file name will appear in the **[Project Name]** column.
- Select the checkbox/row of the project **[KNCentralizedLicense]**.



Click on Publish

- Click on **[Publish]**.

Publish Customization

- Click on **[Close Compilation]**.

Close Compilation pane

- You can view the Published **[KNCentralizedLicense]** in the Customization Projects Column.
- You must Enable the check box.



Customization Projects									
PUBLISH UNPUBLISH ALL IMPORT EXPORT ...									
			Published	* Project Name	Level	Screen Names	Description	Initials	Created By
			<input type="checkbox"/>	Scripts					admin admin
			<input type="checkbox"/>	KNCentralizedLicense(23R1111Sec20	1				admin admin
			<input checked="" type="checkbox"/>	KNCentralizedLicense(23R1111Sec20	1				admin admin

- Click on **[Save]** to publish the **[KNCentralizedLicense]** package to the Acumatica instance.
- Once the packages are published **[Kensium license]** will be available.

Acumatica

Search...

Revision Two Products Products Wholesale

1/4/2024 11:53 PM

admin admin

Time and Expenses

Finance

Banking

Payables

Receivables

Sales Orders

Purchases

Inventory

Dashboards

Magento Connector

Kensium License

More Items

Customization

Kensium License

Inquiries

Kensium License Logs

Preferences

Kensium License Setup

Kensium License

TOOLS

Kensium License

