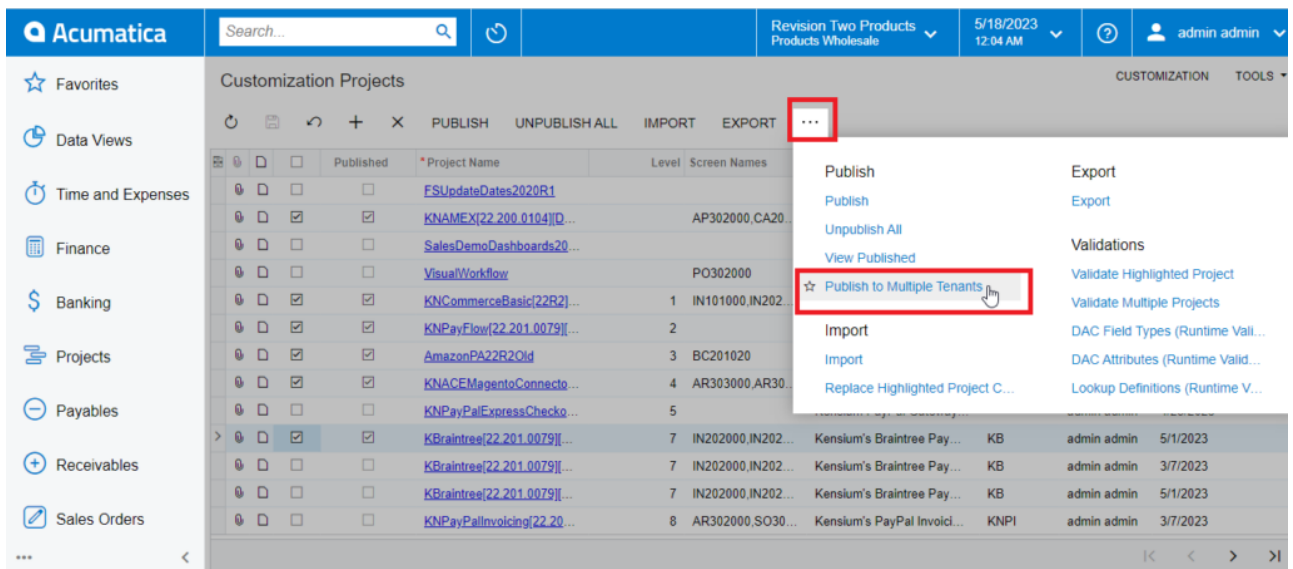


Configure BYP Package for Multiple Stores



If you want to publish the package for multiple stores/tenants, click on the **ellipsis (...)** icon located in the sub-header menu.

1. Select **Publish to Multiple Tenants**.

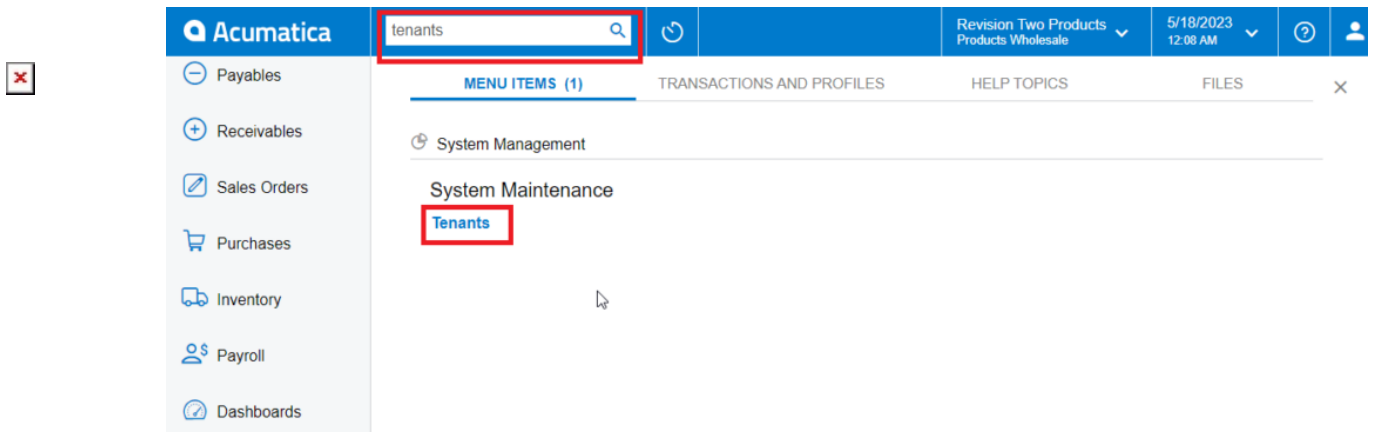


The screenshot shows the Acumatica Customization Projects interface. The left sidebar contains navigation links for Favorites, Data Views, Time and Expenses, Finance, Banking, Projects, Payables, Receivables, and Sales Orders. The main area displays a table of Customization Projects with columns for Published status, Project Name, Level, and Screen Names. A context menu is open over the table, showing options like Publish, Unpublish All, View Published, Import, and Replace Highlighted Project. The 'Publish to Multiple Tenants' option is highlighted with a red box.

Published	*Project Name	Level	Screen Names
<input type="checkbox"/>	FSUpdateDates2020R1		
<input checked="" type="checkbox"/>	KNAMEX[22.200.0104][D...		AP302000, CA20...
<input type="checkbox"/>	SalesDemoDashboards20...		
<input type="checkbox"/>	VisualWorkflow		PO302000
<input checked="" type="checkbox"/>	KNCommerceBasic[22R2]	1	IN101000, IN202...
<input checked="" type="checkbox"/>	KNPayFlow[22.201.0079][...	2	
<input checked="" type="checkbox"/>	AmazonPA22R2Old	3	BC201020
<input checked="" type="checkbox"/>	KNACEMagentoConnecto...	4	AR303000, AR30...
<input type="checkbox"/>	KNPayPalExpressChecko...	5	
<input checked="" type="checkbox"/>	KBrantree[22.201.0079][...	7	IN202000, IN202...
<input type="checkbox"/>	KBrantree[22.201.0079][...	7	IN202000, IN202...
<input type="checkbox"/>	KBrantree[22.201.0079][...	7	IN202000, IN202...
<input type="checkbox"/>	KNPayPalInvoicing[22.20...	8	AR302000, SO30...

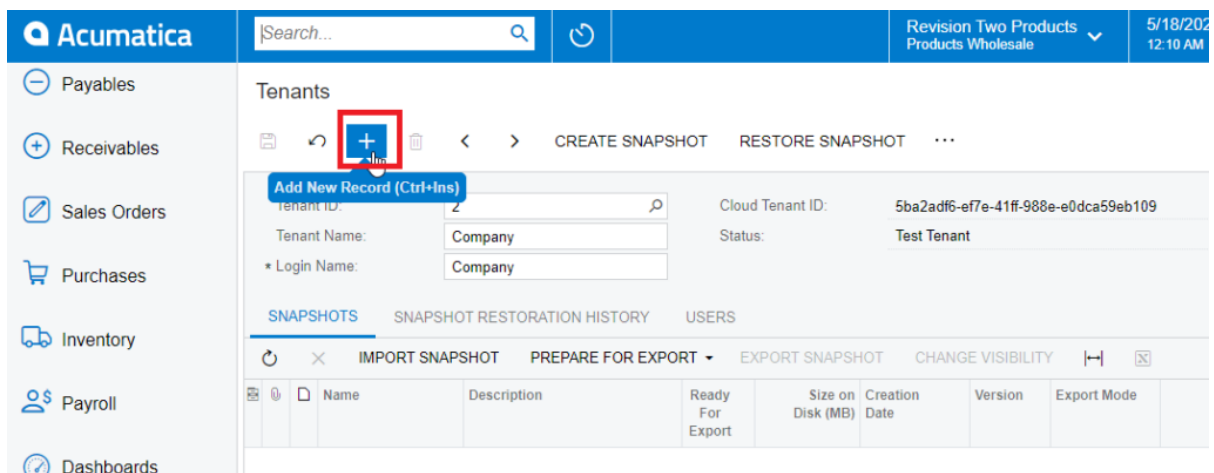
Publish to Multiple Tenants

- a. To add multiple stores/tenants, type 'Tenants' as a keyword in the universal search bar.



Tenants through search bar

- b. Click Add (+) icon from the sub-header menu to add tenant/store.



Add New Record for Tenants

2. Select the checkbox(es) for the company names for which you want to publish the package.

Search...

Revision Two Products
Products Wholesale

5/18/2023
12:07 AM

admin admin

Customization Projects

Published

Project

FSUp

KNAI

Sales

Visua

KNCC

KNP

Amaz

KNAC

KNP

KBr

KBr

KBr

Selected

Tenant Name

ID

Parent ID

☒

Company

2

1

☐ Apply Changes Only to Database (Skip Website Update)
 ☒ Execute All Database Scripts (Including Previously Executed)

OK CANCEL

Created By

Last Modified On

admin admin 3/6/2020

admin admin 3/30/2023

admin admin 10/19/2020

admin admin 9/27/2021

admin admin 3/28/2023

admin admin 3/28/2023

admin admin 3/28/2023

admin admin 3/28/2023

admin admin 4/28/2023

admin admin 5/1/2023

admin admin 3/7/2023

admin admin 5/1/2023

admin admin 3/7/2023

Publish package to multiple tenants

3. Click **OK**.