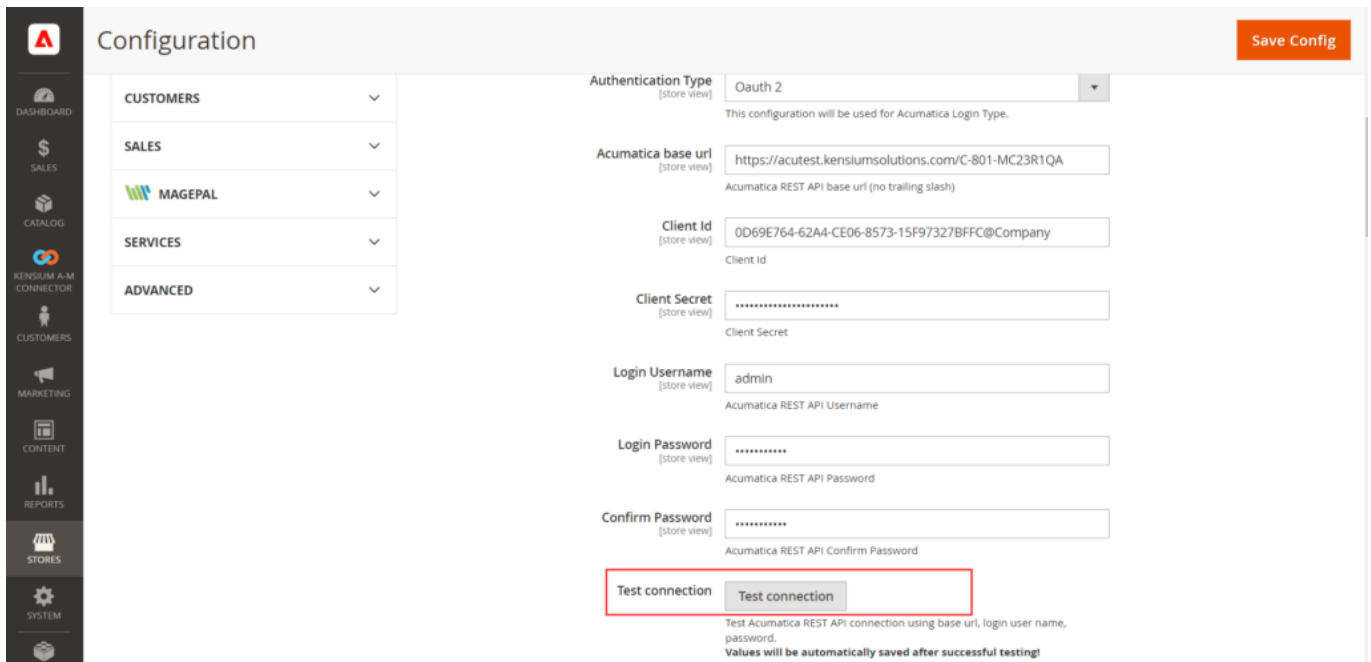


Testing the Connection



After entering the Client ID, Client Secret, Login ID, and Password in the Magento you need to test the connection.

Click on the Test Connection to check the integration between Magento and Acumatica by using the OAuth connection as shown below:



The screenshot shows the 'Configuration' page for the Acumatica integration in Magento. The left sidebar contains navigation links: DASHBOARD, SALES, CATALOG, KENDUIM-A-M CONNECTOR, CUSTOMERS, MARKETING, CONTENT, REPORTS, STORES, and SYSTEM. The main content area is titled 'Configuration' and includes a 'Save Config' button in the top right corner. The configuration is organized into sections: CUSTOMERS, SALES, MAGEPAL, SERVICES, and ADVANCED. The 'ADVANCED' section is expanded, showing the following fields:

- Authentication Type:** OAuth 2 (dropdown menu)
- Acumatica base url:** https://acutest.kenslumsolutions.com/C-801-MC23R1QA (text input)
- Client Id:** OD69E764-62A4-CE06-8573-15F97327BFFC@Company (text input)
- Client Secret:** (password input)
- Login Username:** admin (text input)
- Login Password:** (password input)
- Confirm Password:** (password input)

At the bottom of the configuration section, there is a 'Test connection' button highlighted with a red box. Below this button, a note states: 'Test Acumatica REST API connection using base url, login user name, password. Values will be automatically saved after successful testing!'.

Option to test the Acumatica REST API

Clicking on [Test Connection] will check the connection and will return a success or failure message.

DASHBOARD

SALES

CATALOG

KENSIMUM A-M CONNECTOR

CUSTOMERS

MARKETING

CONTENT

REPORTS

STORES

SYSTEM

Configuration

MAGEPAL

SERVICES

ADVANCED

Acumatica REST API base url (no trailing slash)

Client Id

OD69E764-62A4-CE06-8573-15F973278FFC@Company

Client Id

Client Secret

Client Secret

Login Username

admin

Acumatica REST API Username

Login Password

Acumatica REST API Password

Confirm Password

Acumatica REST API Confirm Password

Test connection

Test connection

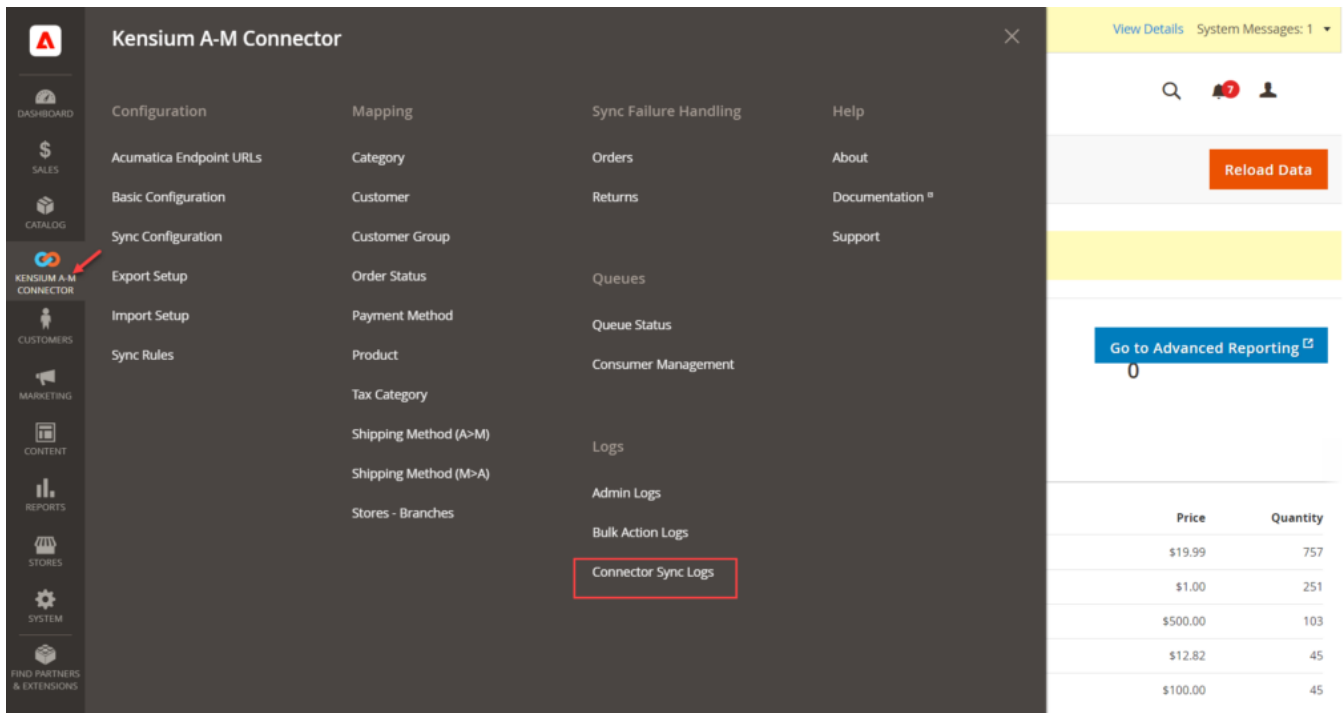
Connection is successful and credentials are saved.Please reload the page to get the Branches

Test Acumatica REST API connection using base url, login user name, password.
 Values will be automatically saved after successful testing!

Save Config

Success message appears on the test connection

After a successful test connection, you can view the [Connector Sync Logs]. Go to the Logs from the Kensium A-M Connector and click on the [Connector Sync Logs].




The screenshot shows the Kensium A-M Connector interface. The left sidebar contains a menu with the following items: DASHBOARD, SALES, CATALOG, KENSUM A-M CONNECTOR (highlighted with a red arrow), CUSTOMERS, MARKETING, CONTENT, REPORTS, STORES, SYSTEM, and FIND PARTNERS & EXTENSIONS. The main content area is divided into four columns: Configuration, Mapping, Sync Failure Handling, and Help. The 'Connector Sync Logs' option is highlighted in the 'Sync Failure Handling' column. The right sidebar contains a search bar, a 'Reload Data' button, a 'Go to Advanced Reporting' button, and a table with the following data:

Price	Quantity
\$19.99	757
\$1.00	251
\$500.00	103
\$12.82	45
\$100.00	45

Connector Sync Logs in Kensium A-M Connector

You will be redirected to the **[Connector Logs]** screen.



✓ Task "Rule processing: 2.3": 1 item(s) have been successfully updated. [View Details](#) System Messages: 1

Connector Logs

🔍 🔔 7 👤 ashaa

📘 It's time to [change your password](#).

Filters Default View Columns

59796 records found

100 per page 3 of 598

Log Id	Start Time	Complete Time	Group	Action	Sync Direction	Result	Entity Id	Notes	Action
1471134	Aug 29, 2023 6:31:51 AM	Aug 29, 2023 6:31:51 AM	Order	Publisher	Acumatica to Magento	Success		OS11111199	View
1471133	Aug 29, 2023 6:29:48 AM	Aug 29, 2023 6:29:50 AM	Order	Create	Acumatica to Magento	Failure		OS11111199	View
1471132	Aug 29, 2023 6:29:46 AM	Aug 29, 2023 6:29:48 AM	Order	Create	Acumatica to Magento	Failure		OS11111199	View
1471131	Aug 29, 2023 6:28:54 AM	Aug 29, 2023 6:28:54 AM	Order	Publisher	Acumatica to Magento	Success		OS11111199	View
1471130	Aug 29, 2023 6:28:53 AM	Aug 29, 2023 6:28:53 AM	Order	Publisher	Acumatica to Magento	Success		OS11111199	View
1471126	Aug 29, 2023 6:27:35 AM	Aug 29, 2023 6:27:35 AM	Inventory	Update	Acumatica to Magento	Success	432684	BABY OIL	View
1471127	Aug 29, 2023 6:27:35 AM	Aug 29, 2023 6:27:35 AM	Inventory	Update	Acumatica to Magento	Success	432635	04MAY23	View
1471128	Aug 29, 2023 6:27:35 AM	Aug 29, 2023 6:27:35 AM	Inventory	Update	Acumatica to Magento	Success	432683	BABY POWDER	View
1471129	Aug 29, 2023 6:27:35 AM	Aug 29, 2023 6:27:35 AM	Inventory	Update	Acumatica to Magento	Success	432684	BABY OIL	View

Connector Logs